

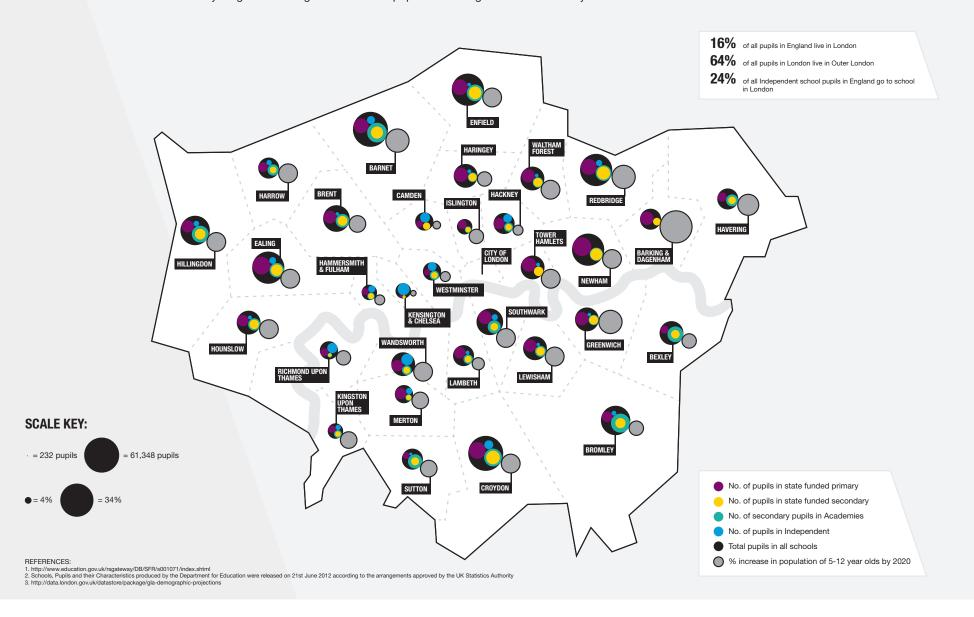
Distribution of Pupils by School Type and Population Growth Estimates

A New Direction \ Annual Report 2012 \ anewdirection.org.uk \



DISTRIBUTION OF PUPILS BY SCHOOL TYPE AND POPULATION GROWTH ESTIMATES

Where young Londoners go to school and population change over the next ten years



A New Direction \
Annual Report 2012 \
anewdirection.org.uk \



DISTRIBUTION OF PUPILS BY SCHOOL TYPE AND POPULATION GROWTH ESTIMATES

Where young Londoners go to school and population change over the next ten years - ACADEMIES

ACADEMIES

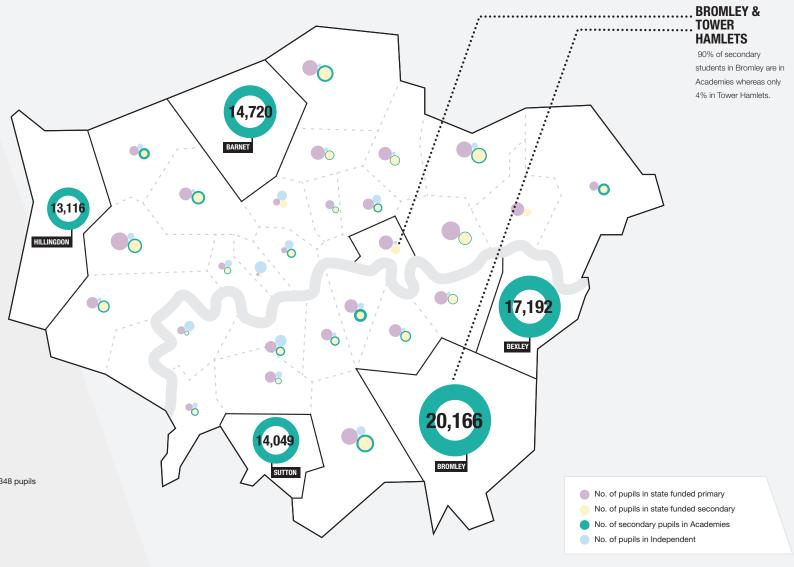
The Academy picture is changing rapidly. In September 2012 there were 2,309 academies across England ten times the 203 that were in existence when the coalition came to power in 2010. We can see from the data that some boroughs have embraced academies more than others but growth is likely to continue across London.

BROMLEY, BEXLEY, BARNET, SUTTON & HILLINGDON

Currently have the highest number of secondary school pupils in Academies.

SCALE KEY:

= 232 pupils = 61,348 pupils



A New Direction \ Annual Report 2012 \ anewdirection.org.uk \



DISTRIBUTION OF PUPILS BY SCHOOL TYPE AND POPULATION GROWTH ESTIMATES

Where young Londoners go to school and population change over the next ten years - INDEPENDENTS

INDEPENDENTS

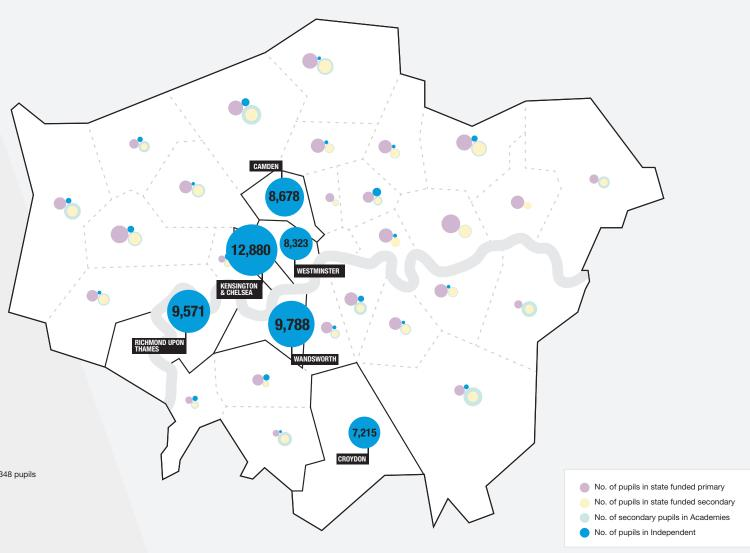
London has the highest proportion of private or independent schools in the country. In some boroughs a very large proportion of young people are educated privately. Our NFER survey showed that private schools tend to sit outside of local structures for encouraging cultural education.¹

KENSINGTON & CHELSEA, WANDSWORTH, RICHMOND, CAMDEN, WESTMINSTER & CROYDON

have the highest number of pupils attending Independent schools.

SCALE KEY:

· = 232 pupils = 61,348 pupils



A New Direction \ Annual Report 2012 \ anewdirection.org.uk \



DISTRIBUTION OF PUPILS BY SCHOOL TYPE AND POPULATION GROWTH ESTIMATES

Where young Londoners go to school and population change over the next ten years - GROWTH

GROWTH

London's population is growing and getting younger - some boroughs will see disproportionate growth.

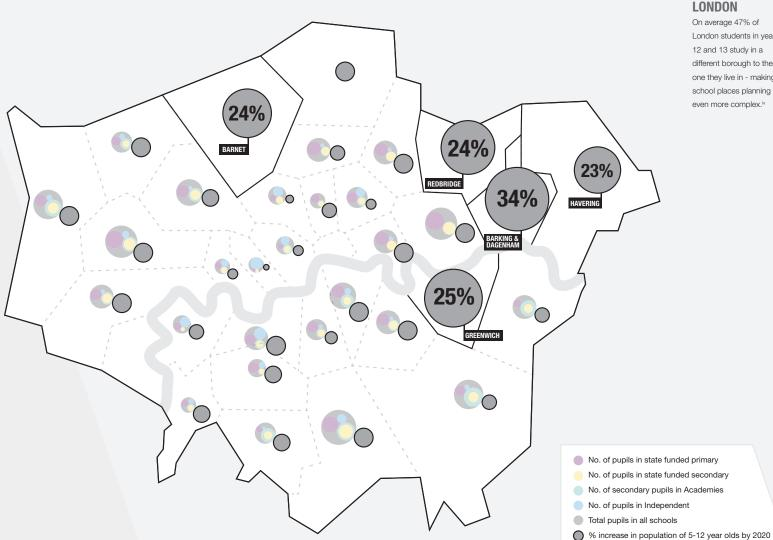
According to London Councils the city will need 90,000 new schools places (primary and secondary) between 2012 and 2016.ii

BARKING & DAGENHAM. GREENWICH, REDBRIDGE, **BARNET &** HAVERING.

have the highest rate of population growth within the younger age group.

SCALE KEY:

= 34%



On average 47% of London students in years 12 and 13 study in a different borough to the one they live in - making school places planning even more complex.[™]

