



Arts Award Data Analysis 2019-2020







April 2019 — March 2020 Overview





Overview 2019-20

Data from Trinity shows a decrease in moderations across all levels, over the last financial year. Throughout 2019-20 a total of **6365** awards were moderated compared to **9094** in 2018-19.

Discover continues to be the most moderated level and Gold continues to have the lowest number of moderations.

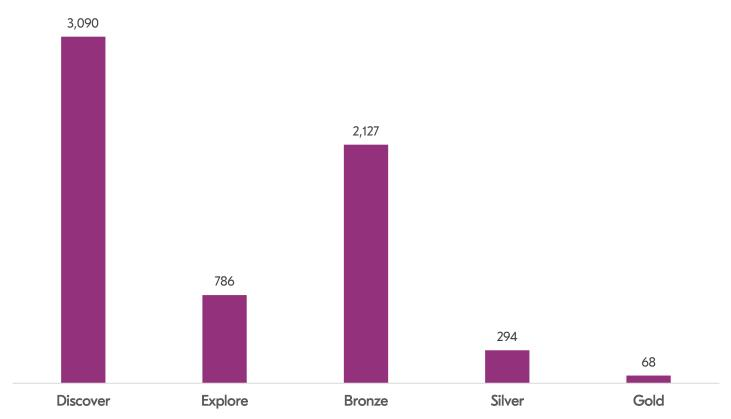


All Moderations, 2015-2020

Year on year increase/ decrease of moderations from 2013-2020. Please note: Data excludes Mar-April 2020 Source: Trinity



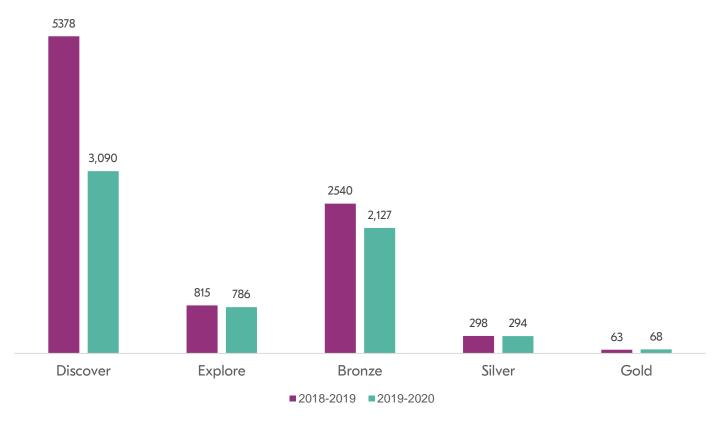
All Moderations by Level April 19 - Mar 2020



All moderations pass, below pass. Please note: Data excludes Mar-April 2020 Source: Trinity



Total Moderations & Award Levels between 2018-19 & 2019-20



All moderations pass, below pass. Please note: Data excludes Mar-April 2020 Source: Trinity

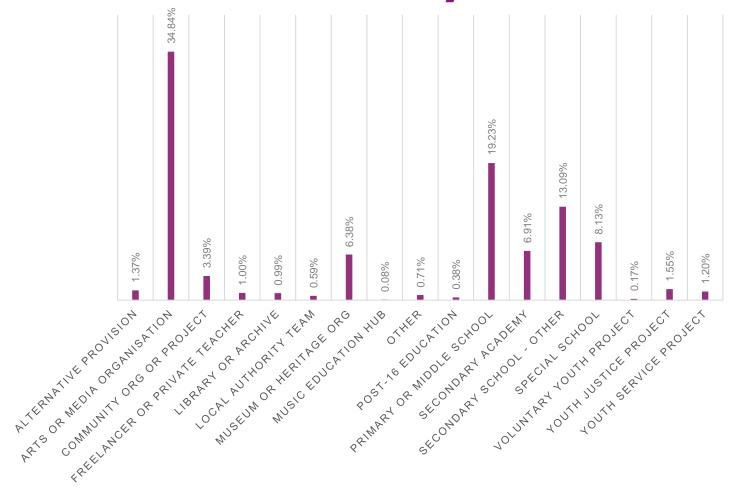


Sectors





Total Moderations by sector 2019-20



All moderations pass, below pass. Please note: Data excludes Mar-April 2020 Source: Trinity



Total Moderations by sector 2019-20

Youth projects, youth justice/ Alternative Provision, and Music Hubs continue to be a priority focus, closely followed by Museums and Heritage, Libraries and secondary / SEND setting. These areas have shown a small increase since 2018-19, however not significant enough.

Arts or media organisations continue to have some of the highest moderation levels.

Many Music Hubs, Secondary Schools and Libraries moderate their Arts Awards via Arts organisations which contributes to high moderation numbers across the arts and media sector.

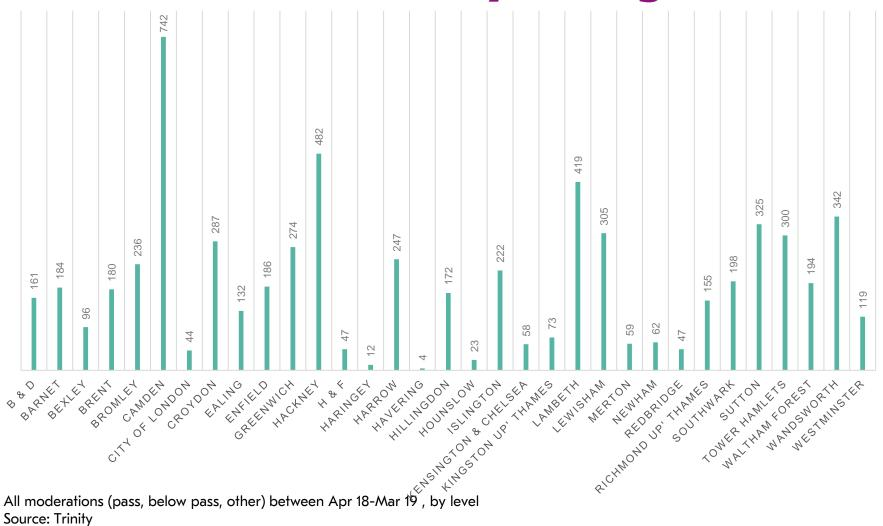


London Boroughs





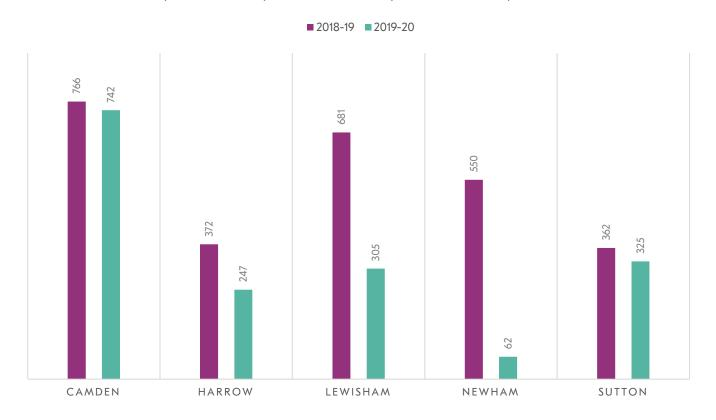






Boroughs with significant growth in 2018/19 were identified as:

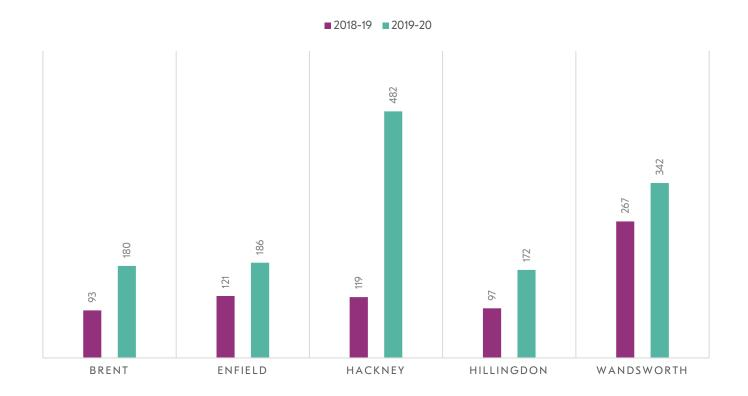
Camden; Harrow; Lewisham; Newham; Sutton





Boroughs with most growth in 2019/20 were identified as:

Brent; Enfield; Hackney; Hillingdon; Wandsworth





6 Highest performing boroughs 2018-19

6 Highest performing boroughs 2019-20

(Highest first)

- Camden
- Waltham Forest
- Lewisham
- Newham
- Tower Hamlets
- Lambeth

(Highest first)

- Camden
- Hackney
- Lambeth
- Wandsworth
- Sutton
- Lewisham

All moderations (pass, below pass, other) between Apr 18-Mar 19 , Source: Trinity



6 lowest performing boroughs 2018-19 (lowest first)

- Havering
- Merton
- City
- Haringey
- Brent
- Hillingdon *

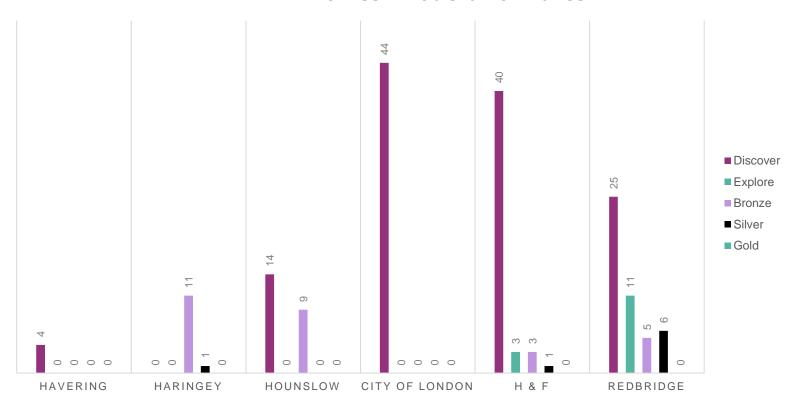
6 lowest performing boroughs 2019-20 (lowest first)

- Havering
- Haringey
- Hounslow *
- City *
- Hammersmith & Fulham *
- Redbridge

^{*} Indicates boroughs which also have lowest engagement with Artsmark All moderations (pass, below pass, other) between Apr 19-Mar 20, Source: Trinity



Moderations by Award Levels across the 6 boroughs with lowest moderation rates

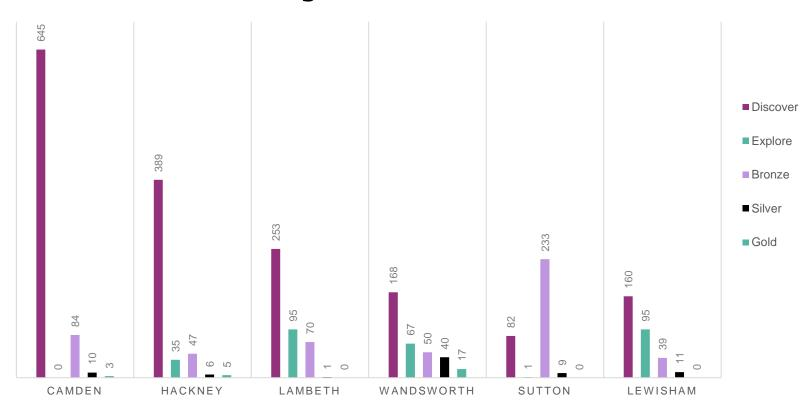


All moderations (pass, below pass, other) between Apr 18-Mar 19,

Source: Trinity



Moderations by Award Levels across the 6 boroughs with highest moderation rates



All moderations (pass, below pass, other) between Apr 18-Mar 19 , Source: Trinity