Discover in a Day: Music



Teacher's guide

This guide for teachers must be used together with the Arts Award toolkit.

It is designed to be used alongside the Discover in a Day: Music evidence handouts (all later in this pack), for children to record their Discover journey.

Before the Day - Planning & preparation:

This Discover project outline is designed to fit around music activity you have planned. For example this could be classroom singing, music technology, percussion or First Access sessions. The activity may be led by you, a visiting musician or in a music-making workshop elsewhere.

Children will also need access to meet a **musician** or **music teacher** who can talk to them about being a musician, or be supported to do some simple research to find out about musicians (for example, using the internet, books, classroom handouts or displays). You could brief the music leader for your planned music activity to explain a little bit about themselves and their work, and answer questions.

Recommended resource for finding out about musicians:



BBC Ten Pieces

bbc.co.uk/ TenPieces

This Discover approach is divided into four sections (rather than three) which could be delivered in a day or over a longer period.

Part A: Discover (Art forms)



We are going to discover the arts around us. How many different art forms can you see, hear or touch? Think about what you are wearing, the room you are in today. What creative things happen in school, at home, in the towns/streets around us. See how many you can find!

Children can do this in pairs or small groups but must complete their own checklist. (With assistance if needed).

Discover evidence: Children complete their art forms checklist and add their own if they can using the Discover art forms evidence handout 1.

Part A: Discover (Take part)



Today we are going to take part in music making!

Children take part in the music activity you have planned.

Take part evidence: Afterwards they complete the Take Part in music evidence handout 2, drawing themselves taking part in music making, maybe drawing the instrument(s) they used or sticking in photos. Ask them to indicate which part of the music activity they enjoyed most. They could use smiley faces, ticks or write if they prefer.

(Preparation tip: have some cut outs or images representing the activity you have planned, eg instruments for children to select and stick in their book).

Part B: Find out

We are going to find out about musicians and their work.

Children choose at least one musician and find out more about them.

OR

Which musician(s) did you work with this morning? What have you found out about them? What instruments do they play? What kind of music do they make? How does it make you feel?

Find out evidence: Children draw, write or stick information and/or images about the musician(s) they chose, and what they found out. Use Find out about musicians evidence handout 3.



Part C: Share



Now we have found lots of different art forms, taken part in music activities, and found out about musicians. Let's share what we found out, and what we did. What are your two favourite things from today?

Pairs exercise or table groups.

Share evidence: Children write or draw the two things they enjoyed finding out about or taking part in, then show & tell to their partner or in the group. They write down the names of the children they shared with. Use the Share evidence handout 4.

Next step: Use the Discover assessment criteria and copies of the assessment report form to check that children have completed their Discover journey. Complete one form per student. Order certificates using the Discover enrolment spreadsheet artsaward.org.uk/discovercertificates

Certificates will be dispatched within 4 weeks - Congratulations!





Discover art forms


Your Name:

How many can you discover?









































Part A





Take part in music making







Evidence handout 2

Your Name:

How I took part in music making



Me doing it

What I enjoyed









Find out about musicians

Evidence handout 3







Your Name:

Name of musician

What I found out

What I like about their music



Part B







What I enjoyed







Evidence handout 4

Your Name:

What I enjoyed



1

2

Who I shared my Arts Award with









Extra page













